
Let's Play

Exercise 6 - 'Crusin' CD Track 14

Count In: 1 2

1 2 3 4





Date Completed _____ Teacher's Signature ____



Roland RG-3M Digital Mini-Grand Piano


Music Notation Activity

Exercise 7 - 'Reggae Groove' has been written using letter names and duration values (as used in Unit 1). On the staff provided, rewrite Exercise 7 - 'Reggae Groove' using musical notation. For each note, you will need to write the pitch and duration in the correct position on the staff. The first two bars have already been correctly notated.



Let's Play

Exercise 7 - Reggae Groove' CD Track 17



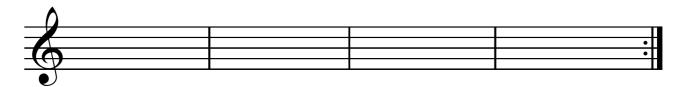
Exercise 7 - 'Reggae Groove' rewritten using musical notation



Use a **pencil** for this activity. It will be easier to rub out any mistakes.

HINT: It may help to write the letter names underneath each note.





Date Completed _____ Teacher's Signature ____





ATTENTION MUSIC DEPARTMENT

Melmarvi Publications is proud to present:

Introducing: The Keyboard!

What is Introducing: The Keyboard!?

Introducing: The Keyboard! is a skills based student workbook and teaching guide designed to meet the mandatory Stage 4, NSW Board of Studies Music Syllabus requirements.



What does Introducing: The Keyboard! cover?

Designed specifically for Year 7 or Year 8 music classes, this 20-week course presumes no prior knowledge of the keyboard. With activities in performing, composing and listening, students will learn to read and interpret musical notation, perform melodies on the keyboard and develop their understanding of the concepts of music through carefully organised listening activities.

Introducing: The Keyboard! Student Workbook edition

- 20-week (2 Terms) skills based music course.
- 137 pages including manuscript and writing paper.
- Divided into 5 progressive units (including an extension unit).
- Performance, composition and listening assessment tasks with marking criteria.
- · Literacy and numeracy activities.
- Rocky Rockodile illustrations making the student workbook appealing to younger music students.
- · Comes with a pull out practice keyboard diagram.
- Completion date and teacher citation spaces spread throughout the workbook.
- Easy to follow for both teachers and students.

COST: \$33.00 per student workbook

Introducing: The Keyboard! Teaching Guide edition

- Complete teaching program and register designed to meet the Stage 4, NSW Board of Studies Music Syllabus.
- Complete 'Introducing: The Keyboard! Student Workbook' edition with answers.
- CD with all performance backing tracks and listening activities.
- 'Introducing: The Keyboard!' course description, rationale and unit overview.
- Class list, homework and assessment records template.
- · All materials contained in a 3 ring binder.
- · Comes with a pullout keyboard diagram.
- Access to online templates, mp3 listening examples and backing tracks.

COST: \$69.95 per teaching guide

Why not completely organise your mandatory Year 7 or Year 8 music class today?

To find out how *Introducing: The Keyboard!* and *Introducing: The Guitar!* can help your classroom teaching or to order a copy, contact us today!

Marcel Viera

Melmarvi Publications